



# <sup>1</sup> Sustainability, Innovation and Green Chemistry in

# 2 the Production and Valorization of Phenolic Extracts

## 3 from Olea europaea L.

#### 4 Annalisa Romani<sup>1</sup>, Patrizia Pinelli, <sup>1</sup> Francesca Ieri<sup>1</sup> and Roberta Bernini<sup>2,\*</sup>

- <sup>1</sup> Dipartimento di Statistica, Informatica, Applicazioni "Giuseppe Parenti" DiSIA, Laboratorio Phytolab Polo
   Scientifico e Tecnologico, Università degli Studi di Firenze, Via Ugo Schiff 6, 50019 Sesto Fiorentino, Firenze,
   Italy;
- 8 annalisa.romani@unifi.it (A.R); patrizia.pinelli@unifi.it (P.P); francesca.ieri@unifi.it (F.I.)
- 9 <sup>2</sup> Dipartimento di Scienze Agrarie e Forestali (DAFNE), Università degli Studi della Tuscia, Via S. Camillo De 10 Lellis, 01100 Viterbo, Italy
- 11 \* Correspondence: berninir@unitus.it; Tel.: +39 761 357452
- 12 Academic Editor: name
- 13 Received: date; Accepted: date; Published: date

14 Abstract: A circular economy process applied to the agro-industrial sector of the olive oil production, 15 based on environmentally and economically sustainable procedures, was described. Olea europaea L. 16 tissues and by-products (leaves, and pitted olive pulp) represent a renewable and low-cost source of 17 polyphenols, in particular hydroxytyrosol (HTyr), a natural occurring compound well known for its 18 biological properties. Olea europaea L. green leaves (GL), dried leaves (DL) and pitted olive pulp were 19 extracted by water in a pneumatic extractor to obtain polyphenolic fractions on an industrial scale. 20 After the extraction step, an environmentally and economically sustainable separation process, based 21 on membrane technology and the following concentration step, produced three fractions, named Soft 22 Extract Olea GL, Soft Extract Olea DL and Soft Extract Olea HTyr, which find industrial applications in 23 food, nutraceutical, pharmaceutical, feed and agronomic fields. Novel functionalized extracts 24 containing hydroxytyrosol methyl carbonate (HTyr-MC) were obtained from HTyr-enriched 25 fractions through green chemistry procedures, which appear to be a promising tool to increase the 26 applications of the polyphenolic extracts.

- 27 **Keywords:** *Olea europaea* L. by-products, sustainable extraction, membrane separation technology,
- 28 hydroxytyrosol, hydroxytyrosol methyl carbonate, functionalized extracts, circular economy, green
- 29 chemistry
- 30

#### 31 1. Introduction

Sustainability and innovation are some of the keywords of a novel concept of economy, named circular economy, based on legislative proposals suggested and adopted by the European Community to increase the global competitiveness, the economic growth and create new jobs saving resources and energy [1]. The aim of the *circular economy* is "closing the loop" of product lifecycles through greater recycling and re-use, and bring benefits for both the environment and the economy [2].

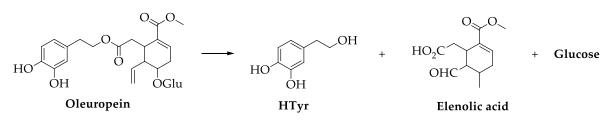
- 37 This approach can be applied in almost all manufacturing. For example, the agro-industrial field
- 38 offers a good opportunity when considering the large amounts of wastes and by-products produced
- 39 every year during fruit and vegetables processing. In this area, a *circular economy* process can be Sustainability 2016, 8, x; doi:10.3390/
  Www.mdpi.com/journal/sustainability

40 achieved through efficient small and industrial scale bioenergy plants, biorefineries and 41 environmentally friendly processes to obtain bioactive compounds that can be used as active 42 ingredients for agronomic, cosmetic, food, feed and pharmaceutical formulations [3, 4]. Among these, 43 polyphenols are excellent candidates, which have been demonstrated to have many therapeutic 44 properties. In fact, they have shown effectiveness as antioxidants in processed foods, wine, beverages, 45 even at concentrations below 100 ppm; they promote health by reducing the onset of inflammation, 46 cardiovascular illnesses, arthritis, and other free radicals mediated diseases including several kinds 47 of cancer [5]. The main sources of polyphenols are vegetables and fruits, including extra-virgin olive 48 oil, an essential component of the Mediterranean diet [6-7]. Unfortunately, blood bioavailability of 49 these compounds - the fraction absorbed by the human body - is low. In the last years, food, 50 pharmaceutical and cosmetic industries have introduced functionalized products e.g. products 51 containing vegetal secondary metabolites such as polyphenols, to increase prevention against the 52 above-mentioned diseases. This is also a response to the increasing demand related to the "natural 53 lifestyle choices" of consumers. As a result, the polyphenols market has grown rapidly over recent 54 years and is expected to increase at the annual rate, expressed as Compound Annual Growth Rate 55 (CAGR), of 9% by 2020. At the same time, it is estimated that polyphenols consumption will increase 56 from 12,200 tons to 25,000 tons reaching a market worth € 900 million, affecting mainly three 57 geographic areas (Asia Pacific, North America and Europe).

58 A strong contribution in terms of the source of polyphenols is provided by olive tree cultivation 59 particularly widespread in the Mediterranean countries (Spain, Italy, Greece and Portugal) and in the 60 Northern African countries (Syria, Turkey, Morocco and Tunisia). The process of olive oil production 61 creates a large amount of waste, including olive mill wastewaters, olive pulp and leaves. Olive mill 62 wastewaters are the main waste produced from three-phase olive processing while olive pulp is the 63 main waste deriving from two-stage olive oil processing. This last technique, promoted from the 64 European Community, was recently applied from Spain and Italy to eliminate the production of olive 65 mill wastewaters characterized by high level of toxicity and costs for disposal [8]. Olive leaves can be 66 considered a waste because derive from both olives processing and pruning practices. These raw 67 materials are a precious source of bioactive compounds including low-molecular weight phenols [9]. 68 In olive leaves, the main constituent is oleuropein (Scheme 1), a phenolic secoiridoid glycoside which 69 by enzymatic or chemical hydrolysis, produces hydroxytyrosol (HTyr), elenolic acid, and glucose 70 [10]. Among these, HTyr is a biologically outstanding compound for its properties, in particular for 71 the strong antioxidant activity [11]. These peculiar properties and the absence of genotoxicity [12], 72 make HTyr a good candidate for use as a preservative, thus potentially replacing synthetic food and 73 cosmetic additives such as butylated hydroxytoluene (BHT) and butylated hydroxyanisole (BHA). It 74 is worth mentioning that these additives have recently raised concerns about their possible 75 mutagenic and carcinogenic effects. At the same time, HTyr plays an important role in 76 pharmaceutical applications for its health-beneficial properties such as anticancer activity [13].

77

Scheme 1. Products of hydrolysis of oleuropein.



In recent years, international scientific research has proved several biological effects of polyphenols present in olive leaves and by-products. Numerous studies have shown that they exhibit a wide number of properties including antiradical activity [14] and antimicrobial activity against microorganisms related to human health, food processing and agriculture pest control. For example, their effectiveness was tested against *Helicobacter pylori*, the agent responsible for peptic ulcers and some types of gastric cancer as well as against several foodborne pathogens such as *Salmonella enteritidis* and *Staphylococcus aureus* [15, 16].

Taking into account the wide applicability, several extractive procedures have been optimized to recover low molecular weight polyphenols from *Olea* tissues and olive oil by-products [17, 18]. Among them, membrane separation technology has been recently developed to fractionate olive mill wastewaters [19-21]. This technology offers several advantages over the conventional ones, mainly in terms of low energy consumption, no additive requirements and no phase change. However, in most cases it can be applied only on a laboratory scale.

The case-study here described represents an original example of a *circular economy* process applied to the agricultural system of the olive oil processing on an industrial scale. It concerns the valorization of *Olea europaea* L. leaves and pitted olive pulp as a source of bioactive polyphenols to produce standardized extracts to be used in food, nutraceutical, pharmaceutical, feed and agronomic fields. An example of green chemistry was reported in order to obtain novel functionalized extracts from HTyr-enriched fractions.

100

#### 101 2. Materials and Methods

102 2.1 Reagents, plant material and instruments

103Reagents and solvents were supplied by Sigma-Aldrich (Milan, Italy) and used without further104purification. Hydroxytyrosol was synthesized as we already described using a patented procedure

105 [22, 23]. Silica gel (200-300 mesh) and silica gel F254 plates were furnished by Merck (Milan, Italy).

106 Olea leaves and pitted olive oil (Frantoio cultivar) were collected in Tuscany (Siena, Italy),
107 Latium (Rieti, Italy) and Apulia (Foggia, Italy) during the year 2015.

108 <sup>1</sup>H-NMR and <sup>13</sup>C-NMR spectra were recorded on a spectrometer 400 MHz Bruker using 109 chloroform-d<sub>3</sub>, acetone-d<sub>6</sub> and methanol-d as solvents. All chemical shifts are expressed in parts per 110 million ( $\delta$  scale) and coupling constants are reported in Hertz (Hz).

111 The HPLC/DAD analyses were performed with an HP 1100L liquid chromatograph equipped 112 with a diode array detector (Agilent Technologies, Palo Alto, CA), and an analytical column 113 LiChrosorb RP18 250 4.60 mm, 5µm (LichroCART, Merck Darmstadt, Germany) maintained at 26 °C. 114 The eluents were H<sub>2</sub>O adjusted to pH= 3.2 with HCOOH (solvent A) and CH<sub>3</sub>CN (solvent B). A four-115 step linear solvent gradient was used starting from 100% of solvent A up to 100% of solvent B, for 88 116 minutes at a flow rate of 0.8 ml min<sup>-1</sup>, in accordance with a previous paper [24].

117 2.2 Extraction of low-molecular phenolic compounds

79

118 Olea europaea L. extracts were obtained according to a patented eco-friendly and economically 119 sustainable process [25, 26]. The extractions were carried out in a Pneumatic Extractor Timatic series 120 (Tecnolab S.r.l., Spello, Perugia, Italy) using water as extractive solvent at industrial scale. In detail, 121 30 kg of GL or 30 kg of DL or 50 kg of pitted olive pulp required 200 L of solvent. The process was 122 carried out in a stainless steel basket at a 70 °C in water for 30 or 60 min. The working cycle was fully 123 automatic and alternated between a dynamic phase, obtained with a set pressure (7-9 bar), and a 124 static phase necessary for transferring the substance into the extraction solvent. Forced percolation 125 was generated during the stationary phase, which, thanks to the programmable recirculation, 126 ensured a continuous flow of solvent within the plant matrix. This avoided the over-saturation and 127 the formation of preferential channels, thus ensuring the total extraction of polyphenols from the 128 plant materials. In the pretreatment phase, to avoid the polyphenol oxidation, the pH was lowered 129 from the original value of 5.7 to 3.5, in order to inactivate the polyphenol oxidase enzyme present in 130 the aqueous raw extracts, and to create the optimal conditions for the subsequently addition of the 131 pectinase enzyme when the processed sample was "pitted olive pulp". The pH was lowered by

 $132 \qquad adding \ concentrated \ HCl \ and \ citric \ acid \ (1\% \ w/V).$ 

133 2.3 Fractionating of the phenolic extracts

134 The fractionating of the extracts was performed by the membrane technology, in particular by 135 Microfiltration (MF), Ultrafiltration (UF), Nanofiltration (NF) and Reverse Osmosis (RO). The 136 membranes were characterized by different molecular weights with cut-off and filtration degrees. 137 During the manufacturing process, the MF stage was carried out with tubular ceramic membranes in 138 titanium oxide while the UF, NF and RO stages were conducted with spiral wound module 139 membranes in polyethersulfone (PES) [26]. At the end of each working cycle, the membrane modules 140 were automatically washed to remove the eventual sediments occurring on the membranes and then 141 reduce the membrane fouling. In particular, MF membrane was washed with tap water for 5 minutes, 142 a basic solution for 30 min, then an acidic medium until neutral pH and finally with distilled water; 143 NF and RO were simply washed firstly with tap water and then with distilled water [25, 26].

144 2.4 Concentration of the fractions deriving from MF, UF and RO

Each fraction deriving from MF, UF and RO stages was concentrated using a scraper evaporator
series provided with a heat-pump (C&G Depurazione Industriale Company, Firenze, Italy). Three
concentrates were obtained: *Soft Extract Olea GL* from GL; *Soft Extract Olea DL* from DL and *Soft Extract Olea HTyr* from pitted olive pulp.

- 149
- 150
- 151
- 152

**Figure 1**. Separation system based on membrane technology: Microfiltration (MF), Ultrafiltration (UF) and Reverse Osmosis (RO).



Sustainability 2016, 8, x

155 2.5 Functionalization of the HTyr-enriched fraction (Soft Extract Olea HTyr)

Methanol or ethanol (5 mL) was added to 100 mg of *Soft Extract Olea HTyr*. After the removal of the precipitate represented by inorganic salts, the filtered solution containing standardized HTyr was recovered. The alcoholic solvent was removed under reduced pressure; then, the residue was treated with dimethyl carbonate (DMC) at the reflux temperature in the presence of a catalyst (1,8diazabicyclo [5.4.0] undec-7-ene, DBU, or sulfuric acid) for 3 or 7 h [27].

#### 161 3. Results and discussion

162 Olea europaea green leaves (GL) and dried leaves (DL) of Frantoio cultivar were the first matrices 163 utilized to recover low-molecular phenolic compounds. Table 1 reports the experimental conditions 164 of the extractions performed from GL (entries 1 and 2) and DL obtained by two different drying 165 processes: room temperature for 15 days (entries 3 and 4) or ventilated stove at 40 °C for 3 days (entries 166 5 and 6). The extractions were performed on 15% w/V on fresh weight and dry weight for 30 and 60 167 minutes in a pneumatic extractor, as described in the Experimental Section. As reported in the last 168 column of Table 1, the percentage of the total polyphenols and oleuropein extracted from leaves 169 depends on the starting material status, namely green leaves (GL) or dried leaves (DL). Prolonging 170 the extraction time from 30 to 60 minutes, an increase of total polyphenols and oleuropein was 171 observed in all cases (compare *entry 1* to *entry 2; entry 3* to *entry 4; entry 5* to *entry 6*) but these results 172 may not justify the production of high extraction volumes in the light of the raw material low cost.

173

Table 1. Experimental data of the extraction of Olea europaea GL and DL (Frantoio cultivar).

	Samples	Extracted leaves (%) <sup>1</sup>	Extraction time (min)	Total polyphenols, oleuropein (%) <sup>2</sup>
entry 1	GL	15	30	13.6 (38.5)
entry 2	GL	15	60	17.8 (43.9)
entry 3	DL, rt, 15 days	15	30	12.3 (19.5)
entry 4	DL, rt, 15 days	15	60	16.1 (22.0)
entry 5	DL, ventilated stove, 40 °C, 3 days	15	30	11.4 (26.0)
entry 6	DL, ventilated stove, 40 °C, 3 days	15	60	16.8 (41.0)

<sup>174</sup> 

<sup>1</sup> mg g<sup>-1</sup> fresh weight for GL; mg g<sup>-1</sup> dry weight for DL. <sup>2</sup> Oleuropein (in brackets).

175 As previously said, pitted olive pulp was also used as raw material, being a consistent olive oil 176 by-product deriving from a two-stage olives processing. The industrial process to obtain 177 standardized phenolic extracts included three steps: 1) extraction of low-molecular phenolic 178 compounds from raw materials; 2) fractionation of the phenolic extracts; 3) concentration of the 179 fractions. The first step was carried out in the previously described Pneumatic Extractor Timatic 180 series, and was followed by an enzymatic pretreatment. In particular, to reduce the effect of 181 membrane clogging by the solids present in the pitted olive pulp, the commercial enzyme complex 182 Pectinex SMASH XXL (Novo Nordisk, Franklinton, N.C.) extracted from Aspergillus niger was 183 employed. The preliminary enzymatic phase allowed both the releasing of the bioactive compounds 184 from the Olea stuff and the optimized recovery of the hydroxytyrosol. The fractionation of the 185 phenolic extracts was then performed by an innovative separation system based on membrane 186 technology defined as BAT (Best Available Technology) and recognized by the EPA (Environmental

187 Protection Agency) [25, 26]. This separation system consisted in Microfiltration (MF), Nanofiltration 188 (NF) and Reverse Osmosis (RO) stages. The third and final step was carried out in order to increase 189 the title of bioactive compounds in the final extracts. It was performed in a heat-pump evaporator 190 using the fractions deriving from MF, NF and RO. Three concentrates extracts were obtained: Soft 191 Extract Olea GL from GL; Soft Extract Olea DL from DL and Soft Extract Olea HTyr from pitted olive 192 pulp. For each of them, the total polyphenols and the content of hydroxytyrosol, secoiridoid, elenoic 193 acid derivatives, flavonoids, verbascoside and lignans was quantified by HPLC/DAD/ESI-MS 194 analysis (Table 2). As showed, the content in total polyphenols of the fractions obtained from green 195 leaves (Soft Extract Olea GL) and pitted olive pulp (Soft Extract Olea HTyr) was very similar (24 and 196 29% w/w, respectively) whereas that coming from the dried leaves (Soft Extract Olea DL) was 197 significantly lower (about 6% w/w) [28]. In particular, Soft Extract Olea HTyr was rich in HTyr and 198 derivatives (96.5% of the total polyphenols); Soft Extract Olea GL contained secoiridoids as the main 199 components and among them, oleuropein accounted for 67.2% of the total polyphenols. As expected, 200 Soft Extract Olea DL contained secoiridoids in only 19.2% of the total polyphenols being a great loss 201 of oleuropein during the drying process.

202

Table 2. Content of polyphenols in the fractions obtained by the industrial plant.

	Compound	Soft Extract Olea GL *	Soft Extract Olea DL *	Soft Extract Olea HTyr <sup>*</sup>
entry 1	Hydroxytyrosol derivatives	$24.69 \pm 3.47$	$25.21 \pm 1.56$	$279.89 \pm 18.24$
entry 2	Secoiridoid derivatives	$164.19\pm1.47$	$11.09\pm0.45$	nd
entry 3	Elenolic acid derivatives	$28.34 \pm 0.43$	$7.54\pm0.40$	$0.51\pm0.04$
entry 4	Flavonoids	$1.42\pm0.06$	$4.30\pm0.31$	$7.83 \pm 0.25$
entry 5	Verbascoside	$1.27\pm0.01$	$1.00\pm0.41$	$1.69\pm0.17$
entry 6	Lignans	$6.76\pm0.10$	$5.85 \pm 1.05$	nd
entry 7	Total Polyphenols	$244.15 \pm 5.54$	$57.63 \pm 4.42$	$289.93 \pm 18.70$

203

\* Data expressed in mg g<sup>-1</sup>; nd= not detected.

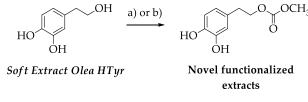
An economic estimate of the described industrial platform was calculated considering 79,300 kg of processed olives which produced 66,600 kg of pitted olive pulp. After extraction, membrane separation and concentration processes, a total of 2,940 kg of extracts were obtained (yield: 4.4%). The production costs and market prices of the different extracts increased proportionally to the HTyr percentage. In particular, the production cost varied from 11.34 to 16.34  $\in$ /Kg and the market price from 30 to 100  $\in$ /Kg. The net income per year estimated for the platform was about  $\in$  70,000.

210 All extracts have industrial applications. Soft Extract Olea GL and Soft Extract Olea DL can be 211 employed in the food industry to preserve meat and bakery products [29, 30] whereas Soft Extract 212 Olea HTyr, rich in HTyr, can be used in pharmaceutical, nutraceutical and cosmetic applications also 213 in combination with chestnut tannin extracts [31]. In this paper, we described an original approach 214 about the utilization of HTyr-enriched extracts. In particular, Soft Extract Olea HTyr was 215 functionalized to obtain novel HTyr-derived compounds with the aim to increase the industrial 216 applications of the natural extracts [32]. In this context, green chemistry procedures are an important 217 tool to guarantee the sustainability of the process [33]. As an example of a HTyr-derived compound 218 obtained from Soft Extract Olea HTyr, we reported the functionalization of HTyr present into extracts 219 to produce hydroxytyrosol methyl carbonate (HTyr-MC), which has been obtained up to now in our Sustainability 2016, 8, x

220 laboratory by treating pure HTyr in dimethyl carbonate (DMC) in the presence of a catalyst [27]. As 221 it is well known, DMC is an ecofriendly chemical able to act both as solvent [34] and reagent [35] 222 depending on the experimental conditions. The selective introduction of the methyl carbonate moiety 223 into HTyr reduced its hydrophilicity while the catecholic moiety was responsible for the antioxidant 224 activity of the final product. In fact, antioxidant tests confirmed the efficiency of HTyr-MC as a radical 225 scavenger [27] and the lack of cytotoxicity make it possible to be used as a preservative for food 226 applications [36]. Recently, HTyr-MC was added into the poly(vinyl alcohol) (PVA) matrix to obtain 227 novel PVA-based binary films useful for packaging applications showing an antioxidant effect on 228 food and then preserving food susceptible to the oxidation [37]. Anticancer assays performed on 229 melanoma (M14), pulmonary (H125), colon (WiDr) and promyelocytic leukaemia (HL60) cell lines 230 revealed that HTyr-MC was more effective than HTyr in cell growth inhibition and apoptosis 231 induction [38]. Moreover, HTyr-MC was used as a synthetic precursor of a large panel of novel 232 hydroxytyrosol derivatives [39-42]. Due to these various applications, obtaining functionalized 233 extracts containing HTyr-MC from Olea europaea by-products appeared to be a target for increasing 234 the potentiality of the application of these extracts as an integrated step of the *circular economy* process 235 applied to olive processing. As detailed in the Experimental Section and depicted in Scheme 2, Soft 236 Extract Olea HTyr was converted into the corresponding HTyr-MC-enriched fraction in satisfactory 237 yield after a preliminary filtration of the plant material with an alcoholic solvent in order to eliminate 238 the insoluble salts and the following treatment of the residue with DMC/DBU or DMC/H2SO4.

239

Scheme 2. Obtaining of functionalized Soft Extract Olea HTyr.



a) DMC/DBU, reflux, 3 h; b) DMC/H<sub>2</sub>SO<sub>4</sub>, reflux, 7 h

240 241

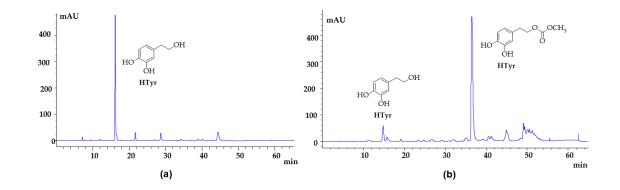
The functionalization of *Soft Extract Olea HTyr* was monitored by HPLC analysis with a UV-Vis detector selected at 280 nm (Figure 2). Depending on the catalyst (DBU or sulfuric acid), after the work-up of the mixture of reaction, HTyr-MC were obtained in 90 and 92% yield, respectively. The satisfactory results obtained from *Soft Extract Olea Htyr* gave favor to using the HTyr-enriched phenolic fraction as starting material for novel bioactive compounds.

247

- 248
- 249

250

#### **Figure 2**. HPLC/DAD chromatograms of *Soft Extract Olea HTyr* (a); after the green chemistry derivatization (b).



### 253

#### 254 5. Conclusions

255 Olive oil by-products and olive leaves coming from pruning practices represent an attractive 256 source of biologically active compounds and green chemistry procedures can play an effective role 257 to increase their potentiality of application. In this research, Olea europaea green leaves, dried leaves 258 and pitted olive pulp were used to obtain different polyphenolic extracts useful for industrial 259 applications and the production of novel molecules. The technology optimized to prepare these 260 extracts is environmentally and economically sustainable and applicable on an industrial scale. The 261 extracts could be employed to design and market a great number of stabilized or enhanced products, 262 such as baked foods, cosmetics and supplements for human health. Novel functionalized extracts 263 were prepared applying green chemistry semi-synthesis techniques from HTyr-enriched fractions, 264 offering additional potentialities of use. The results described in this paper highlight the possibility 265 of the creation of a multifunctional platform based on the reuse of agricultural waste and agro-266 industrial by-products by sustainable processes according to the *circular economy* concept in order to 267 "close the loop" of product lifecycles.

Acknowledgments: The research was financially supported by the EU Project LIFE13 ENV/IT/000461 -Environmentally Friendly biomolecules from Agricultural wastes as substitutes of pesticides for plant diseases control (EVERGREEN), and the Project Eccellenze TOSCANE tracciate NATura BENessere (Tuscany NATURBEN) - PRAF 2012-2015, Misura 1.2 (Regione Toscana) for the financial support. The authors are grateful to Dr. Antonio Mele, LEVIUS VITA FOODS Srl (Sesto Fiorentino, FI, Italy), VITASAFER Srl (Montecatini, PT, Italy) for providing plant and commercial fractions. The authors would like to thank the Complex Equipment Center (University of Tuscia, Viterbo, Italy) for the availability of the NMR 400 MHz Bruker Spectrometer.

Author Contributions: Annalisa Romani designed the industrial plant for the optimization of polyphenol highscale extraction and separation via membrane-technology. Patrizia Pinelli performed the analytical characterization of polyphenols of the extracts. Francesca Ieri, expert of the industrial plant, estimated the economic impact. Roberta Bernini planned, designed and performed the experiments about the preparation and characterization of HTyr-MC into phenolic extracts. All authors have contributed to writing the paper. Roberta Bernini and Annalisa Romani have done the critical revision and editing.

281 **Conflicts of Interest:** The authors declare no conflict of interest.

#### 282 Abbreviations

- 283 The following abbreviations are used in this manuscript:
- 284 HTyr: Hydroxytyrosol

- 285 HTyr-MC: Hydroxytyrosol methyl carbonate
- 286 GL: Green leaves
- 287 DL: Dried leaves
- 288 Soft Extract Olea GL: Olea europaea fraction deriving from green leaves
- 289 Soft Extract Olea DL: Olea europaea fraction deriving from dried leaves
- 290 *Soft Extract Olea HTyr: Olea europaea* fraction deriving from pitted olive pulp
- 291 HPLC/DAD: High Performance Liquid Chromatography/Diode Array Detector

#### 292 References

- 293 1. Stahel, W. R. The circular economy. Nature, **2016**, 435-438.
- 2942.CircularEconomyStrategy.EuropeanCommission.Availableonline:295http://ec.europa.eu/environment/circular-economy/index\_en.htm.
- Donnelly, D.; Clancy, M.; Hart, J. Developing a sustainable business model. Proceeding of the 9<sup>th</sup> World
   Congress on Polyphenols Applications, St Julian's (Malta), 3-5 June 2015.
- Romani, A.; Scardigli, A.; Campo, M.; Romani, M.; Pinelli, P. Sustainable productive processes of polyphenol standardized fractions. Proceeding of the 9<sup>th</sup> ISANH Congress Polyphenols Applications, St Julian's (Malta), 3-5 June 2015.
- See for example: Morand, C.; Sies, H. Polyphenols and health (Special Issue). *Arch. Biochem. Biophys.* 2016, 599.
- Aguilera, Y.; Martin-Cabrejas, M. A.; Gonzalez de Mejia, E. Phenolic compounds in fruits and beverages
  consumed as part of the Mediterranean diet: their role in prevention of chronic diseases. *Phytochem. Rev.* **2016**, *15*, 405-423.
- Franconi, F.; Coinu, R.; Carta, S.; Urgeghe, P. P.; Ieri, F.; Mulinacci, N.; Romani, A. Antioxidant effect of two
   virgin olive oils depends on the concentration and composition of minor polar compounds. *J. Agr. Food Chem.* 2006, 54, 3121-3125.
- 8. Fiorentino, A.; Gentili, A.; Isidori, M.; Monaco, P.; Nardelli, A.; Parrella, A.; Temussi, F. Environmental effects caused by olive mill wastewaters: toxicity comparison of low-molecular-weight phenol components.
  J. Agric. Food Chem. 2003, 51, 1005-1009.
- 312 9. Della Greca, M.; Previtera, L.; Temussi, F.; Zarrelli, A. Low-molecular weight components of olive oil mill
  313 wastewaters. *Phytochem. Anal.* 2004, 15, 184-188.
- 314 10. Gambacorta, A.; Tofani, D.; Bernini, R.; Migliorini, A. High yielding preparation of a stable precursor of
  315 hydroxytyrosol by total synthesis and from the natural glucoside oleuropein. *J. Agric. Food Chem.* 2007, 55,
  316 3386-3391.
- 317 11. Visioli F.; Galli, C. Olive oil phenols and their potential effects on human health. J. Agric. Food Chem. 1998, 46, 4292–4296.
- Aunon-Calles, D.; Giordano, D.; Bohnenbergerc, S.; Visioli, F. Hydroxytyrosol is not genotoxic in vitro.
   *Pharm. Res.* 2013, 74, 87-93.
- 321 13. Bernini, R.; Merendino, N.; Romani, A.; Velotti, F. Naturally occurring hydroxytyrosol: synthesis and 322 anticancer potential. *Curr. Med. Chem.* 2013, 20, 655-670.
- Benavente-García, O.; Castillo, J.; Lorente, J.; A. Ortunõ, A.; Del Rio, J. A. Antioxidant activity of phenolics
   extracted from *Olea europaea* L. leaves. *Food Chem.* 2000, *68*, 457-462.
- Medina, E.; de Castro, A.; Romero, C.; Ramírez, E.; Brenes, M. Effect of antimicrobial compounds from olive products on microorganisms related to health, food and agriculture. In: *Microbial pathogens and strategies for combating them: science, technology and education*. Méndez-Vilas A. Ed.; Formatex Research Center, 2013, Vol.2, pp. 1087-1094.
- Romero, C.; Medina, E.; Vargas, J.; Brenes, M.; de Castro, A. In vitro activity of olive oil polyphenols against
   *Helicobacter pylori. J. Agric. Food Chem.* 2007, 55, 680-686.
- Ciriminna, R.; Meneguzzo, F.; Fidalgo, A.; Ilharco, L. M.; Pagliaro, M. Extraction, benefits and valorization
   of olive polyphenols. *Eur. J. Lipid Sci. Technol.* 2016, *118*, 503-511 and references therein.
- Takac, S.; Karakaya, A. Recovery of phenolic compounds from olive mill wastewaters. *Recent Pat. Chem. Engineering* 2009, *2*, 230-237.
- 19. Cassano, A.; Conidi, C.; Giorno, L.; Drioli, E. Fractionation of olive mill wastewaters by membrane
  separation techniques. J. Haz. Mat. 2013, 248-249, 185-193.

337

- 339 21. Ochando-Pulido, J. M.; Martinez-Ferez, A. On the recent use of membrane technology for olive mill
   340 wastewater purification. *Membranes* 2015, 5, 513-531.
- 341 22. Bernini, R.; Mincione, E.; Barontini, M.; Crisante, F. Convenient synthesis of hydroxytyrosol and its
  342 lipophilic derivatives from tyrosol or homovanillyl alcohol. *J. Agric. Food Chem.* 2008, *56*, 8897-8904.
- Bernini, R.; Mincione, E.; Barontini, M.; Crisante, F. Method for preparing hydroxytyrosol derivatives and hydroxytyrosol. WO2008110908 A1.
- Pinelli, P.; Galardi, C.; Mulinacci, N.; Vincieri, F. F.; Cimato, A.; Romani, A. Minor polar compound and
  fatty acid analyses in monocultivar virgin olive oils from Tuscany. *Food Chem.* 2003, *80*, 331-336.
- Pizzichini, D.; Russo, C.; Vitagliano, M.; Pizzichini, M.; Romani, A.; Ieri, F.; Pinelli, P.; Vignolini, P.
  Phenofarm S.r.l. Process for producing concentrated and refined actives from tissues and byproducts of *Olea europaea* with membrane technologies. EP 2338500 A1.
- Pizzichini, M.; Romani, A.; Pizzichini, D.; Russo, C.; Pinelli, P. Process for producing refined nutraceutic
   extracts from artichoke waste and from other plants of the Cynara genus. EP 2131681 B1.
- Bernini, R.; Mincione, E.; Crisante, F.; Barontini, M.; Fabrizi, G.; Gentili, P. Chemoselective and efficient carboxymethylation of the alcoholic chain of phenols by dimethyl carbonate (DMC). *Tetrahedron Lett.* 2007, 48, 7000-7003.
- Romani, A.; Scardigli A.; Pinelli P. An environmentally friendly process for the production of extracts rich in phenolic antioxidants from *Olea europaea* L. and *Cynara scolymus* L. matrices. *Int. J. Food Sc. Technol.* 2016, submitted.
- Forte, V. T.; Cazzato, A. R.; Borsacchi, L.; Romani, A. Listeria nelle carni. Nuove prospettive per la stabilizzazione. Le proprietà degli estratti naturali nelle preparazioni di carne fresca. *Alimenti & Bevande*2013, Anno XV, 35-40.
- 30. Romani, A.; Pinelli, P.; Campo, M.; Corgna, M. Characterization of dietary supplements and their
  antioxidant activity in human serum. Proceeding of the XXVII<sup>th</sup> International Conference on Polyphenols
  & Tannin Conference, Nagoya (Japan), 2-6 September 2014.
- 364 31. Bargiacchi, E.; Bellotti, P.; Costa, G.; Miele, S.; Pinelli, P.; Romani, A.; Scardigli, A.; Zambelli, P. Use of
  365 chestnut tannin extract as antioxidant, antimicrobial additive and for reducing nitrosamines and
  366 mycotoxins. EP 2904910 A1.
- 367 32. Bernini R.; Gilardini Montani M. S.; Merendino N.; Romani, A.; Velotti, F. Hydroxytyrosol-derived
   368 compounds: a basis for the creation of new pharmacological agents for cancer prevention and therapy. *J.* 369 *Med. Chem.* 2015, 58, 9089-9107.
- 370 33. Anastas, P. T.; Warner, J. C. *Green Chemistry: Theory and Practice*. Oxford University Press: New York, 1998.
- 34. Bernini, R.; Mincione, E.; Barontini, M.; Crisante, F.; Gambacorta, A. Dimethyl carbonate: an
  environmentally friendly solvent for hydrogen peroxide (H<sub>2</sub>O<sub>2</sub>)/methyltrioxorhenium (CH<sub>3</sub>ReO<sub>3</sub>, MTO)
  catalytic oxidations. *Tetrahedron* 2007, 63, 6895-6900.
- 374 35. Bernini, R.; Crisante, F.; Ginnasi M. C. A convenient and safe O-methylation of flavonoids with dimethyl
  375 carbonate (DMC). *Molecules* 2011, *16*, 1418-1425.
- 376 36. Bernini, R.; Crisante, F.; Barontini, M.; Tofani, D.; Balducci, V.; Gambacorta, A. Synthesis and
  377 structure/antioxidant activity relationship of novel catecholic antioxidants structurally analogues to
  378 hydroxytyrosol and its lipophilic esters. *J. Agric. Food Chem.* 2012, 60, 7408-7416.
- 37. Fortunati, E.; Luzi, F.; Dugo, L.; Fanali, C.; Tripodo, G.; Santi, L.; Kenny, J. M.; Torre, L.; Bernini, R. Effect
  380 of hydroxytyrosol methyl carbonate on the thermal, migration and antioxidant properties of PVA based
  381 films for active food packaging. *Polym. Int.* 2016, DOI 10.1002/pi.5090.
- 382 38. Fuggetta, M. P; Cottarelli, A.; Lanzilli, G.; Tricarico, M.; Bernini, R. In vitro antitumor activity of olive oil tyrosol and hydroxytyrosol and their methyl carbonate. *Med. Arom. Plant Sc. Biotech.* 2012, 25-30.
- 384 39. Bernini, R.; Cacchi, S.; Fabrizi, G.; Filisti, E. 2-Arylhydroxytyrosol derivatives via Suzuki-Miyaura cross 385 coupling. *Org. Lett.* 2008, 10, 3457-3460.
- 386 40. Bernini, R.; Crisante, F.; Merendino, N.; Molinari, R.; Soldatelli, M. C.; Velotti, F. Synthesis of a novel ester
  of hydroxytyrosol and alpha-lipoic acid exhibiting an antiproliferative effect on human colon cancer HT29 cells. *Eur. J. Med. Chem.* 2011, *46*, 439-446.
- 389 41. Bernini, R.; Crisante, F.; Fabrizi, G.; Gentili, P. Convenient synthesis of 1-aryl-dihydroxyisochromans
  390 exhibiting antioxidant activity. *Curr. Org. Chem.* 2012, *16*, 1051-1057.

Sustainability **2016**, 8, x

- 11 of 11
- 391 42. Bernini, R.; Fabrizi, G.; Pouysegu, L.; Deffieux, D.; Quideau, S. Synthesis of biologically active catecholic
   392 compounds via ortho-selective oxygenation of phenolic compounds using hypervalent iodine(V) reagents.
- 393 *Curr. Org. Synth.* 2012, 9, 650-669.



© 2016 by the authors; licensee MDPI, Basel, Switzerland. This article is an open access article distributed under the terms and conditions of the Creative Commons by Attribution (CC-BY) license (http://creativecommons.org/licenses/by/4.0/).